CF1135 REV# 2 9-12-2022


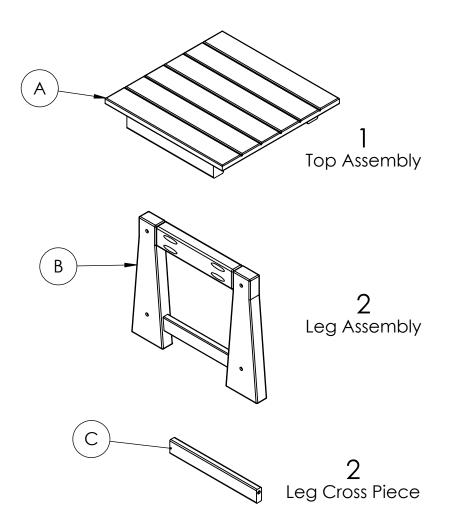
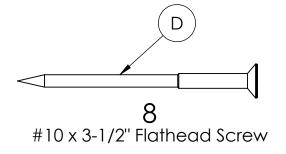


TABLE INSTRUCTIONS





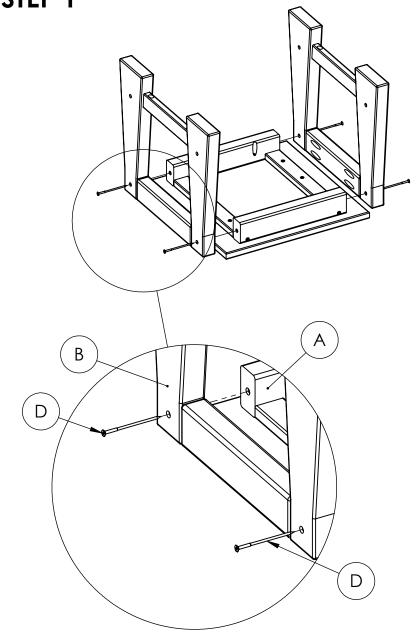
REQUIRED TOOLS (NOT INCLUDED)

- POWER DRILL
- #2 SQUARE DRIVE

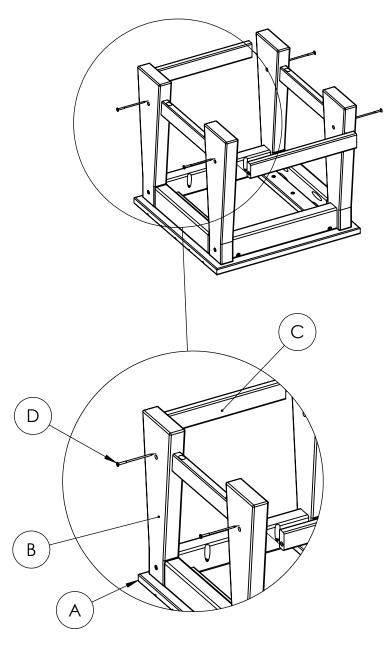
NOTE: IT IS IMPORTANT TO KEEP ALL SCREWS LOOSE DURING ASSEMBLY UNTIL ENTIRE TABLE IS ASSEMBLED

TABLE INSTRUCTIONS

STEP 1



STEP 2



REPEAT STEPS 1 & 2 FOR BOTH SIDES

ASSEMBLY

3/4